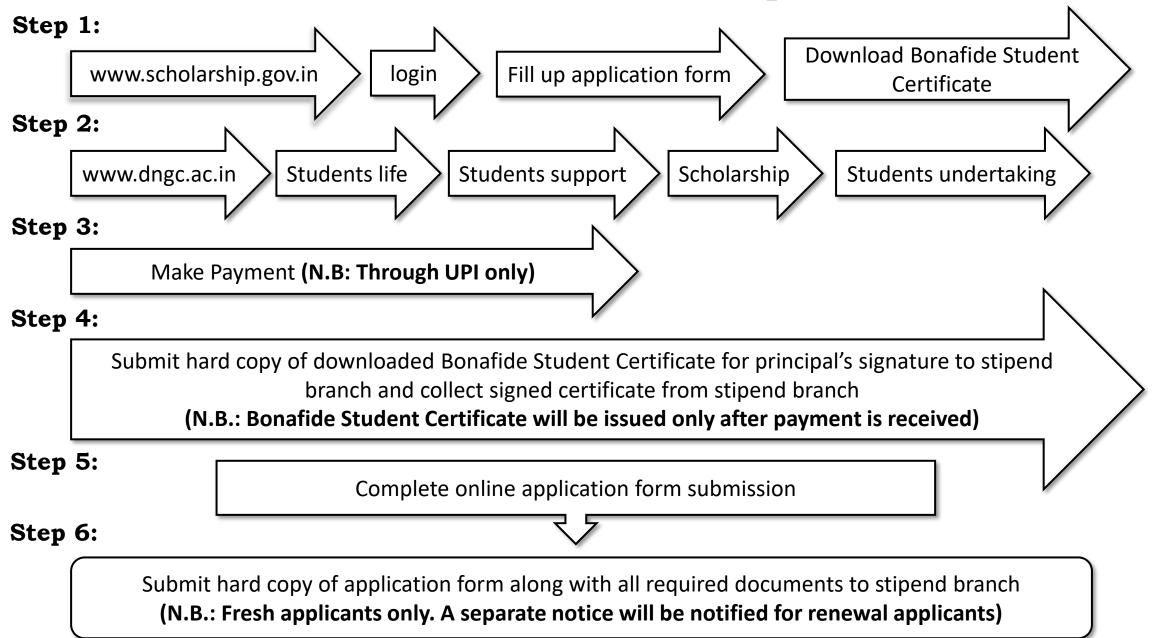
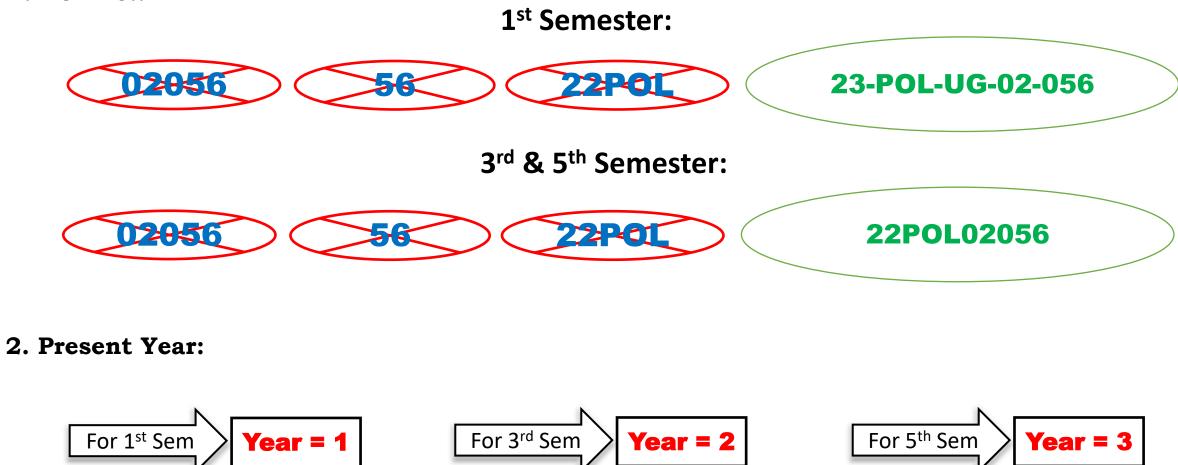
Flow Chart of the Process for Scholarship form submission



Directions to Avoid Common Mistakes





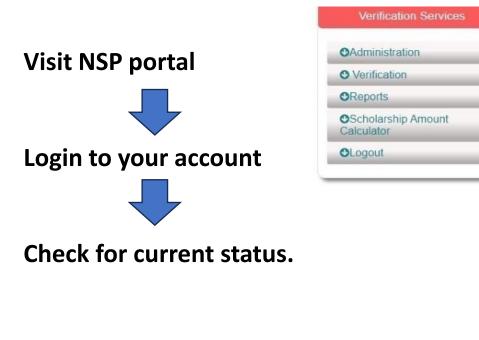
Directions to Avoid Common Mistakes



Important point to be noted:

For all up to date information regarding:

1. Application form submission 2. Verification Stages 3. Money disbursement.



Application Id Application Status	AR2021 Application sent to P	PFMS for Payment	
Verification Details			
Application Verified BY School/Institute/College		Yes	
Application Verified BY State/Board Officer		Yes	-
Applicant Aadhaar Verified		Yes Check here)
Application Found Duplicate By System		No	/
Selected For Scholarship/Merit List		Yes	
Scholarship Amount Processed From NSP to PFMS		Yes - (PFMS Token no: CP009231052)
	nt for Account updation and		
JA		NA	
Account Change status: Account Status IFSC Code provided during the application submission: Account No. provided during the application submission: IFSC after exercising account change option: Account number after exercising account change option:		NA XXXXXX	k
Account Validation status			
Account Validation Status:		I name matched as per NSP guidelines	_
		eme owner ministry / department is yet to d	ligita

^{*}If bank account validation for the account provided during the application submission is failed, account change

"Do not Rely on SMS or Email"

Important point to be noted:

1. Adhaar no. should be linked with your bank account no.

- 2. Mobile no. should be linked with both bank account no. and Adhaar no.
- 3. Only Provide active bank account no. and mobile no. mentioned in point no. 1 and 2.

4. Do not provide any other bank account no. or mobile no. other than point no. 1 and 2.

"Students Undertaking Form" is mandatory to apply for all Scholarship schemes for I/III/V Semester students.

Visit <u>www.dngc.ac.in</u> > Students Life > Students Support Services > Students Undertaking Form